USER INSTRUCTIONS





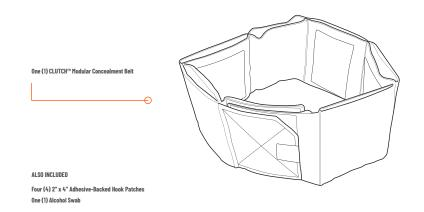


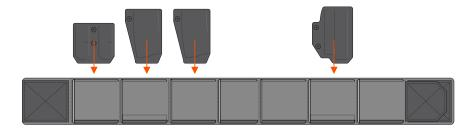
## CONTENTS




## **PRODUCT OVERVIEW**

CLUTCH™ is the ultimate solution for concealing mission critical gear in nonpermissive environments. Designed to make everything from basic EDC gear to a full combat loadout disappear under civilian clothes, CLUTCH™ is a must-have system for anyone conducting low-vis or undercover operations. It can also be worn as a quickly-deployed overt belt for critical response situations, training, bug-out, home defense, etc.







- Remove existing belt loop hardware from aftermarket holsters and magazine carriers. Slide "naked" accessories into CLUTCH™ cells to check for fit.
- Clean accessories with provided alcohol swab. Apply included adhesive-backed hook to aftermarket accessories (trim to fit) and secure assemblies in CLUTCH™ cells.
- 3

Don the belt and adjust sizing as necessary by cinching shock cord corset.



Load belt with gear and perform dry fire presentations and reloads to ensure holsters, carriers and sheaths are placed/angled properly.



## NOTE

Try to keep top edge of holsters and carriers aligned with top edge of CLUTCH™ belt for easier re-holstering. Belt can be rotated around waist for hip or appendix carry.



## INFO@UNITYTACTICAL.COM

©2025 UNITY Tactical. All Rights Reserved. Specifications subject to change without notice. PAT: UTIP.CO

